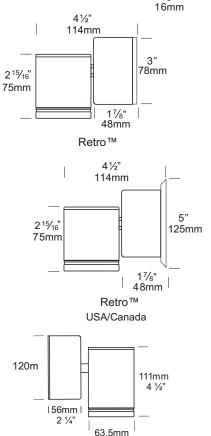
Wall Down Lite Cat. No. DL Cat. No. DL/R Cat. No. DLGU Cat. No. DLMH20 Cat. No. DLMH35





HUNZA

2 1/3'

Metal Halide

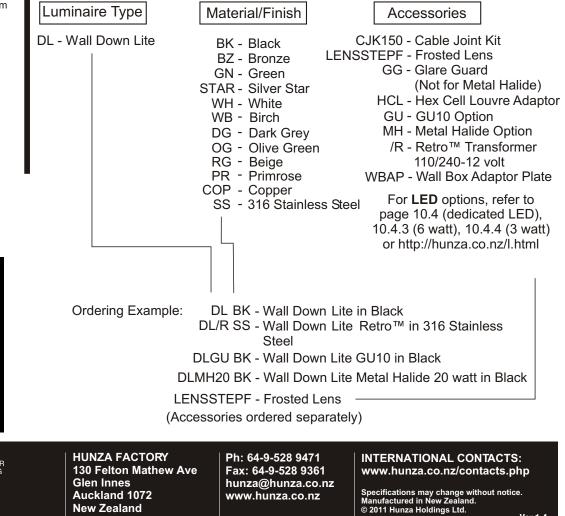


The Wall Down Lite is suitable for mounting on timber, masonry, stone, etc. non-adjustable for one way wall washing, can be mounted with the lamp directed up or down. Water resistant with a 78mm diameter mounting base, complete with stainless steel screws.

The Retro^{\mathbb{M}} is a 110/240-12 ac mains option suited to an installation where mounting a transformer is a problem, e.g. a brick wall where there is only the cable protruding out of the wall and it is not an option to recess the transformer or when replacing an existing light fitting. The base size increases in size to accommodate the encapsulated IP66 dimmable transformer.

A GU10 version of this luminaire is also available for line voltage lamps. The Wall Down Lite Metal Halide is extremely energy efficient, outputting 2-3 times the light of a halogen lamp, and uses a GX10 20 or 35 watt lamp.

Ordering Information



Luminaire Construction CNC machined from the following metals: Body: High corrosion resistant low copper 63.5mm (2 ¹ / ₂ ") x 10mm (25/64") aluminium. End cap - solid aluminium 63.5mm (2 ¹ / ₂ ") rod. Base & Mounting Plate (Retro [™]): Cast from virgin high corrosion resistant CC401 low copper aluminium alloy chromate substrate and high UV resistant polyester powder coat - Black, Bronze, Green, Silver Star, White, Birch, Dark Grey, Olive Green, Beige, Primrose. Body: Copper 63.5mm (2 ¹ / ₂ ") x 10mm (25/64). End cap - solid copper 63.5mm (2 ¹ / ₂ ") rod. Base: Copper Hand spun 2mm (5/64") Mounting Plate: Forged brass (Retro [™]). Body: 316 Stainless Steel 63.5mm (2 ¹ / ₂ ") x 10mm (25/64) rod. End cap - 316 stainless steel 63.5mm (2 ¹ / ₂ ") rod. Base: Investment cast and CNC machined (Retro [™]). Mounting Plate: Investment cast and CNC machined. Mounting 12 volt: The luminaire is mounted to the wall using two 316 stainless screws through a shallow base 16mm (5/8") in depth. A Wall Box Adaptor Plate is available as an accessory to fit 3.0 and 4.0 junction boxes for USA/Canada. Retro [™] 110/240-12 volt: a mounting plate is fixed to the wall using two screws, the luminaire is fitted to the mounting plate	Features Lens: 10mm (3/8") clear flush fit shatter resistant glass. Lifetime Warranty. Gasket: Silicone, iron impregnated 220°c (428°f). Lamp Holder: GU5.3 & GU10 - 350°c (662°f) ceramic multi contact lamp holder with 250°c (480°f) teflon cables. Metal Halide GX10 - 350°c (662°f) ceramic multi contact lamp holder with 250°c (480°f) teflon cables. Accessories: Cable Joint Kit (Cat. CJK150) Not approved for USA/Canada. Frosted Lens (Cat. LENSSTEPF). Glare Guard (Cat. GG). Hex Cell Louvre Adaptor (Cat. HCL). GU10 Option (Cat. GU). Metal Halide Option (Cat. MH). Retro [™] transformer 110/240-12 volt (Cat. /R). Wall Box Adaptor Plate (Cat. WBAP 12 volt luminaire USA / Canada).
12 volt 20 watt 10°	12 volt 20 watt 38°

(6')

(3') |

(3') |

2m (6')

(9')

21. (6')

(9')

(9'

4000 Lux @ Ø 200mm (8")

1000 Lux @ Ø 400mm (16")

444 Lux @ Ø 600mm (24")

8000 Lux @ Ø 200mm (8")

2000 Lux @ Ø 400mm (16")

880 Lux @ Ø 600mm (24")

10000 Lux @ Ø 200mm (8")

2500 Lux @ Ø 400mm (16")

1000 Lux @ Ø 600mm (24")

PURE OUTDOOR LIGHTING

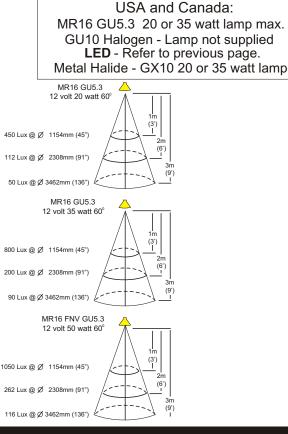
HUNZA

MR16 EXT GU5.3 💍

12 volt 50 watt 10°

MR16 FRB GU5.3 🦯

12 volt 35 watt 10°





INTERNATIONAL CONTACTS: www.hunza.co.nz/contacts.php

Standards

Luminaire Weight Alum .460kg (1lb)

Cop 1.200kg (2lb 10oz) SS 1.080kg (2lb 6oz) Alum .780kg (1lb 11oz)

Cop 1.680kg (3lb 11oz) SS 1.505kg (3lb 5oz) Power Supply HUNZA[™] Inground or Wall Mount

Transformer: not included. Metal Halide - 230-240 volt ac 50Hz built in ballast

USA and Canada:

HUNZA[™] Wall Mount: not included Approved for internal use. Metal Halide - 120 volt ac 60Hz built in ballast **RETRO™**

HUNZA™ 110/240-12 volt ac potted electronic transformer built into the Retro[™] base. Dimmable with a

suitable dimmer.

Approved for internal use. Luminaire: supplied with

MR16 GU5.3 20 or 35 watt lamp max.

GU10 - GU10 25 or 35 watt lamp max. LED - Refer to previous page.

Metal Halide - GX10 20 or 35 watt lamp

UL1838

SP.

IP66

12 volt:

Retro:

(3')

(3') I

(3') |

2m (6')

(9')

(6')

(9''

(6')

(9')

Specifications may change without notice. Manufactured in New Zealand. © 2011 Hunza Holdings Ltd. Ver 1.4

130 Felton Mathew Ave

700 Lux @ Ø 650mm (26")

175 Lux @ Ø 1300mm (51")

78 Lux @ Ø 1950 (76")

1500 Lux @ Ø 650mm (26")

375 Lux @ Ø 1300mm (51")

167 Lux @ Ø 1950 (76")

2000 Lux @ Ø 650mm (26")

500 Lux @ Ø 1300mm (51")

222 Lux @ Ø 1950 (76")

HUNZA FACTORY

Glen Innes

MR16 EXN GU5.3

12 volt 50 watt 38

MR16 FMW GU5.3

12 volt 35 watt 38