

LIGHTING THAT OUTPERFORMS

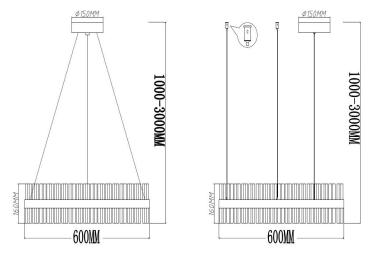
since 1998

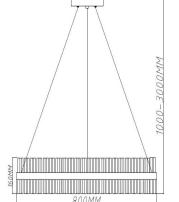
ELLISSE PENDANT

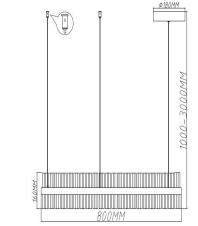
Consist of Clear K9 crystal in . Combines design and architecture to create lighting for spacious elegant setting. Available in polished Chrome finish in Ø 600mm & Ø 800mm. Comes with Central point canopy. Vertical installation are optional . And components are sold separately.



- Kelvin : 3000K
- Finish: Clear K9 Crystal & Polished Chrome Plated with Built in LED
- Cable Length: 3000mm
- Dimmable : Phase Cut with reputable Brand dimmers







UP-ELLISSE600

UP-ELLISSE800