EXTERIOR LIGHTING





Product Features

Input voltage: 100-240V AC 50/60Hz Inbuilt constant current driver included

Driver output voltage: 18-42V Driver input current: 0.065A Driver output current: 300mA

• Housing & heatsink: powder coated-aluminium

Diffuser: PC Back plate: PC Power factor: >0.5

• Ambient Temp: -20 to +50°C (the life of the lamp will gradually reduce if used outisde these temperature parameters)

Not suitable for use with dimmers

Suitable for 2-way switching

Suitable for use with PIR or Microwave sensors






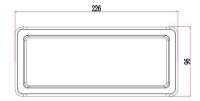


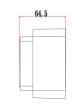












PART NO.	DESCRIPTION	KELVIN (K)	LUMENS (LM)	Lumious Efficiency	WATT (W)	LEDs	CRI	WEIGHT (Kg)	BOX (cm)	CARTON QTY
HEKA1	WALL LED S/M Dark Grey Rect	3000	732.94	55.02lm/W	13	12pcs 3030	>80	0.90	28x11x7.5	8
HEKA2	WALL LED S/M White Rect	3000	732.94	55.02lm/W	13	12pcs 3030	>80	0.90	28x11x7.5	8

Brochure updated on 23.04.2018

